


# INSTRUCTION BOOK

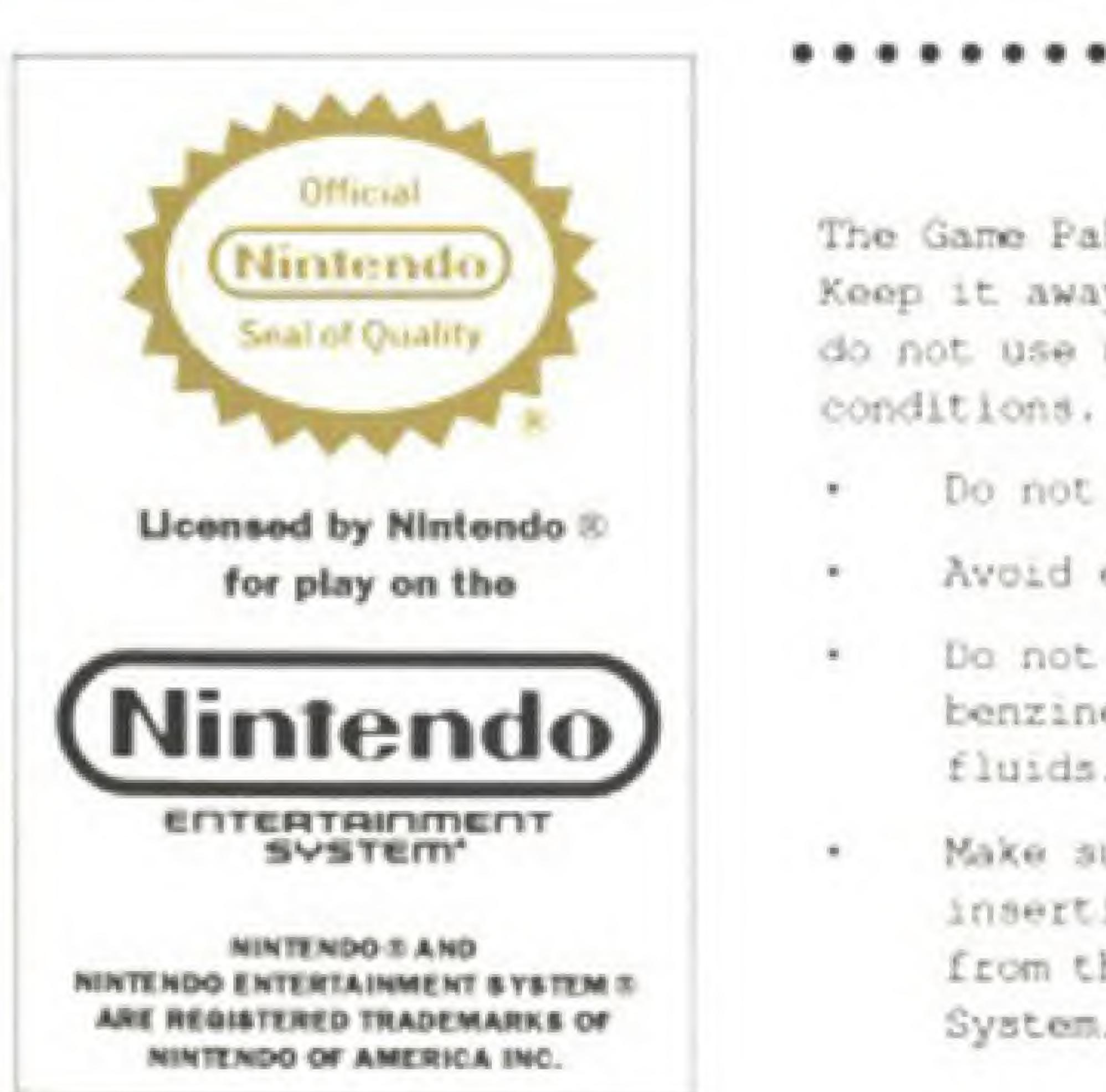
Licensed by Nintendo for play on the







Nintendo recommends against using a rear projection television with your NES as image retention on the screen may occur.



"This official seal is your assurance that Miniendo @ has reviewed this product and that if has not our standards for excellence in workmanship, reliability and entertainment value. Always foot for this seal when maying games and accessories to ensure complete compatibility with your Mintendo Entertainment mysree @."

"MTV: ARMOTE CONTROL @1989 HTV SCTWORKS All Bights Beserved "MTV Music Television" and "Remote Control" ate trademarks owned and licensed for use by Viacom International, Inc.

#### PRECAUTIONS

The Game Pak is a precision device! Keep it away from electrical shock and do not use under extreme temperature conditions.

Do not touch the terminals.

Avoid exposure to water.

Do not clean with thinner, benzine, alcohol, or cleaning fluids.

Make sure the power is off betome inserting or removing the Gama Fak from the Nintendo Entertainment System.

Welcome to MTV @'s Remote Control.

Please read this booklet for a complete explanation of how to play the game. Or don't read the booklet and make a total fool of yourself in front of your friends and family. Your choice!

# ESP STARTING THE GAME . . . . . . . USING THE CONTROLLER . . . SELECTING CONTESTANTS . . GAME PLAY - ROUND ONE CHANNEL INDICATOR SNACK BREAK . ROUND T OFF TH

### TABLE OF CONTENTS

				a l	6			1			æ						÷.		•								•		*								5	
4		4	•		•				•													ł.			•	ĸ		k					4			P.	6	
		•		•													•		•				•											7	1	5	8	
								2	;																					•			9		8	• •	10	
							×		*		4	1				-				•								•				*				1	.0	
												4							•		•		•		•						•		•			1	.0	
	N	C	)								le .	4	e		÷				÷						÷		*		÷		•				•	1	.1	
1	IE		A		R	4									•																•					1	1	
F	N	1,4	1	Ļ	R	0	N	1	N	D	¢,					•	0				ç		•									4		1		1	.1	
				S	P	E	C	L	A	L	101	51	11	R	P	R	1:	5	E	C	;}	ł	AP	N	N	E	L	S								1	.2	

STARTING THE GAME

Welcome to MTV®'s Remote Control. Now you can play MTV®'s ridiculous trivia quiz game show on your NES system! MTV®'s Remote Control will challenge your knowledge of Classic TV Sitcoms, Rock Stars, Celebrities, and Rumors; as well as Soaps and Cop Shows. So try to upstage and outclass your friends or favorite NES opponents with the results of your years of cultural research in this irreverent, fast-paced game for today's generation of TV trivia heads. And remember, if you win, you should be ashamed of yourself. Here's how to get started down the road to intellectual degradation.

- **(** Turn on the power. .


-

.

MTV®'s Remote Control will jump out of your TV screen. Press Start to begin.

Insert the Game Pak into your Nintendo Entertainment System.

6 USING THE



Control Pad: Selects Contestants, Channels, and Answers to Trivia Questions Select: Press to Enter Your Name on Player Selection Screen

Start: Starts or Pauses the Game

## **USING THE CONTROLLER**

A Button: Selects Channel and Buzzes In to Answer Trivia Question

. . . . .

B Button: Confirms Choice of Trivia Answer

# SELECTING CONTESTANTS

Step 1: MTV®'s Remote Control game play involves 3 Contestants. You can play against 2 Computer Contestants. Or, you can play against a friend and 1 Computer Contestant.

For 1 player against 2 computer players, Controller 1 is active and Controller 2 is inactive. You may chose which Controller to use. For 2 human players and 1 computer player, both Controllers are active. The humans get the Controllers.

Step 2: Press Start when you see the legal mumbo jumbo on the screen.

Step 3: With Controller in hand, Player 1 (For you Phys. Ed. majors, that's the Player holding Controller 1.) selects the face of his dreams using the up and down arrows on the Control Pad. (Whatever you do, you must not press the A or B Buttons.)

Step 4: Press Select to enter your name. Use the Control Pad to cycle through the alphabet. Press Select again when you are done.

Now comes the hard part. When you have the face you always wanted, you must decide if you are the only human playing. If you are the only non-computer player, press Start. If your opponent is ape descended, pass Controller 1 to him or her. You need not determine the sex of

8

your opposition (or your own sex for that matter) before passing the Controller.

Step 5: If Player 2 is human, repeat Step 5. If you are uncertain who Player #2 is, press the A Button. After you decide who you are, press either Start or the right arrow. If you press the right arrow, you can choose the face of the computer player. But it's pretty boring, so why not just get on with the game and press Start. (Trust us on this one.) Return Controller 1 to Player 1. Then, pick up Controller 2.

Note to Ugly Contestants: If you don't like the way you look after seeing the competition, don't panic. You can cycle back to your little TV using the arrow keys and change to someone else. Too bad it's not so easy off the screen. However, if Player 1 changes, all of the other players change too. This happens because of some high level stuff in the program that makes some contestants incompatible with others. Its just like family life.

Step 6: After you select the Contestants, the handsome and quick witted host appears on screen to introduce the Contestants on stage. Magically there you are, along with the other Contestants, right on the TV screen. 

#### **GAME PLAY - ROUND ONE**

The Host indicates which Contestant is in control and asks that contestant to choose a Channel. If the Contestant is you, then choose one of the nine channels on the Remote Control TV screen using the left or right arrow keys. Press the A Button to lock in your choice.

The selected Channel appears on the game screen followed by a very clever trivia question and three multiple choice answers. That's right, this is just like school except that the questions require you to use parts of your brain not usually accessed during waking hours.

All three Contestants "buzz in" by pressing the A Button on their controller when they think they know the answer. (Don't worry about the poor computer Contestant not having a controller, he can "buzz in" using only his mind. Try it, it might work for you too.) And as the scholars among you have guessed, the first Contestant to "buzz in" chooses from among the multiple choice answers. You will know who buzzed in first because his or her picture appears in the lower right corner of the screen. If your face is on the screen, press B to answer. You've got nothing to lose at this point.

If you guess wrong, the remaining Contestants get a chance to beat

10

each other to the buzzer for another try. If someone gets the answer right, they get the points and take control of Channel selection for the next round. If no one gets the answer (as pathetic as that sounds), control remains with the last Contestant to choose.

#### CHANNEL INDICATOR

Pay attention, this gets technical. Here is how you tell if a Channel has been selected. A white Channel has never been chosen. A red Channel has been selected, but some questions remain unanswered. A gray Channel is closed, all questions have been asked. The red flashing Channel is the one currently selected.

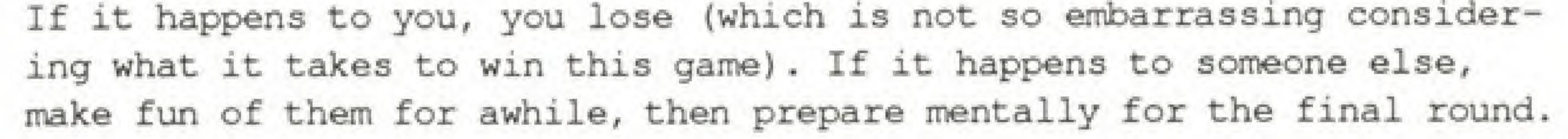
#### SNACK BREAK

At the end of Round One, we take a snack break. We suggest that you clear your head, grab some munchies, watch MTV for a few minutes, and come back refreshed and ready for another grueling round.

## **ROUND TWO**

The TV has been reloaded with new categories and more ridiculous trivia on each Channel. The point value of each question is doubled just like in the real game show.

#### **OFF THE AIR**



#### THINK REAL FAST ROUND

This is where we separate the men from the computers, and the computers from the women, and the women from the men, and if you still need help, you really need help. Anyway, in this round you compete against the remaining Contestant in a test of quick TV trivia recall.

Questions will appear in rapid fire order on the screen. There are ten answers on the screen. Use the arrows to select the correct answer before your opponent gets to it. Then quickly press the A Button to

If it happens to you, you lose (which is not so embarrassing consider-

lock in your choice. The first Contestant to select the correct answer gets the points.

When the round is over, only one survivor will be left standing or sitting. The idea is to think real fast without losing your media cool under fire. This is your last chance to gain points, win the game and rationalize a misspent youth.

#### SPECIAL SURPRISE CHANNELS

All Remote Control Channels are special, but some are more special than others. You'll know them when you see them. Watch for Beat the Bishop, Ranger Bob and the ever popular, Home Shopping Zone. We're not giving you any hints, you figure it out. If you don't, you give up 10 big ones. Don't say we didn't warn you. Or go ahead and say it, we don't care.

OK, you TV trivia heads, that's how MTV®'s Remote Control is played. Now it's up to you to show the world that 87,362 hours in front of the tube can count for something.

#### 

#### **COMPLIANCE WITH FCC REGULATIONS**

This equipment generates and uses radio frequency energy and if not installed and used properly, that is, in strict accordance with the manufacturer's instructions, may cause interference to radio and television reception. It has been type tested and found to comply with the limits for a Class B computing device in accordance with the specifications in Subject J of Part 15 of FCC Rules, which are designed to provide reasonable protection against such interference in a residential installation. However, there is no guarantee that interference will not occur in a particular installation. If this equipment does cause interference to radio or television reception, which can be determined by turning the equipment off and on, the user is encouraged to try to correct the interference by one or more of the following measures:

- Reorient the receiving antenna
- · Relocate the NES with respect to the receiver
- · Move the NES away from the receiver
- on different circuits.

If necessary, the user should consult the dealer or an experienced radio/ television technician for additional suggestions. The user may find the following booklet prepared by the Federal Communications Commission helpful: How to Identify and Resolve Radio-TV Interference Problems. This booklet is available from the U.S. Government Printing Office, Washington, DC 20402, Stock No. 004-000-00345-4.

· Plug the NES into a different outlet so that computer and receiver are

#### 90-DAY LIMITED WARRANTY

Hi Tech Expressions<sup>TM</sup> warrants to the original consumer purchaser that Win, Lose or Draw Game Pak ("PAK") (not including Game Pak Accessories or Robot Accessories) shall be free from defects in material and workmanship for a period of 90 days from date of purchase. To receive this warranty:

- 1. DO NOT return your defective Game Pak to the retailer.
- 2. Notify the Hi Tech Expressions Customer Service Department of the
- HI TECH EXPRESSIONS to:

Attn: Nintendo Customer Service Department 584 Broadway, New York, NY 10012

If our technician determines that the Game Pak is defective, we will replace it or refund your purchase price at our option.

#### WARRANTY LIMITATIONS

ANY APPLICABLE IMPLIED WARRANTIES, INCLUDING WARRANTIES OF MERCHANTABILITY AND FITNESS FOR A PARTICULAR PURPOSE, ARE HEREBY LIMITED TO NINETY DAYS FROM THE DATE OF PURCHASE AND ARE SUBJECT TO THE CONDITION SET FORTH HEREIN. IN NO EVENT SHALL HI TECH EXPRESSIONS BE LIABLE FOR CONSEQUENTIAL OR INCIDENTAL DAMAGES RESULTING FROM THE BREACH OF ANY EXPRESS OR IMPLIED WARRANTIES.

problem requiring warranty service by calling 1-212-941-9703. Our Customer Service Department is in operation from 1:00 P.M. to 5:00 P.M. Eastern Standard Time, Mon.-Thurs. and 9:00 A.M. to 1:00 P.M., Fridays. 3. If the Hi Tech Expressions service representative is unable to solve the problem by phone, he will provide you with a Return Authorization number. Simply record this number on the outside of the packaging of your defective PAK FREIGHT PREPAID AND INSURED FOR LOSS OR DAMAGE, together with your sales slip or similar proof-of-purchase and a brief description of your problem within the 90-day warranty period



# Order Your T-shirt Now!

Mail this order form with your credit card number, check, or money order to: Remote Control T-shirt offer, MTV\* Basement, Ridgely, MD 21685. Or call 1800 238-4400.

#### Offer Good for a Limited Time Only.

Send my MTV REMOTE CONTROL T-SHIRT to:

Addre						
City_			St	ate	Zip	
O Visa	a O Mastero	card #			Exp. date	
Signa	ture					
	SMALL	MEDIUM	LARGE	X-LARGE	EACH	TOTAL
QTY		MEDIUM	LARGE	X-LARGE	<b>EACH</b> \$11.95	TOTAL S
Offer ea	xpires 12/31/90				\$11.95	S 3.00
*For del	xpires 12/31/90	) ., GA, IL, MD, MI		X-LARGE Shipping & *Applicable	\$11.95 Handling	\$ 3.00

# The most unusual music magazine in history can't be bought at any newsstand.

00

## YOU CAN FREE GET IT

Not to mention FREE membership in an exclusive club!



BUT

NO OBLIGATION TO BUY ANYTHING EVER!

tecord club "

# WAIT! Before you tell me more...what is MTV-TO-GO all about?

It's everything that's happening in music and video, every month! From headbangers to rappers ... you'll find them all hanging out

in MTV-TO-GO! It's where Kurt Loder interviews Lou Reed. It's where Anthrax rocks with Exodus at the "Headbangers' Ball." It's the sizzle of "Club MTV" in freeze-frame. It's breaking acts like Voice of the Beehive and King Swamp in "Now Hear This." Plus .... "Air Check," our own MTV Program Guide with schedule information on concerts, specials and shows all month. It's the kind of magazine that only MTV could publish. And it's only available to members of the MTV "Record Club."

# SEE DETAILS

Now let me get th MTV "Record Clu tion to MTV-TO-C records, videos a free" thing as lor	FREE! Record Club" 1 IN 46291-0028. Is straight, MTV. I agree to j b." That gets me a full year su 0. I get \$ 5 5 5 5 in savin and MTV merchandise. I get ing as I'm a member. I'm und iny NOTHING to join. (A shippi	ioin the bscrip- igs on CDs, ca the "buy one, er no obligatio	NON ssettes, get one n to buy
	t. It's mine. I'm giving you not	ining in esture	
	te ne a statement a sus Minimul I and sual		
I'm guilt-ridde enclosed blank c			
C I'm guilt-ridde enclosed blank c	heck. ny music on CD CO (check one)		
MR. MS.	heck. ny music on CD CO (check one)	assette	Record
I buy most of n	heck. ny music on CD CO (check one)	assette TEF	Record
I'm guilt-ridde enclosed blank c I buy most of n	heck. ny music on CD CO (check one)	assette TEF	Record
I buy most of n	heck. ny music on CD CO (check one)	assette TEF	Record

# SENSATIONAL MEMBERSHIP BENEFITS!


BUY 1, GET 1 FREE! That's right! For as long as you remain a member, purchasing any CD, cassette or record automatically gets you another one for FREE! (A shipping and handling charge is added to each shipment.)

Great discounts on videos & MTV Stuff! Save \$5 on videos priced at \$14.95 and up! Save \$5 on MTV Sweatshirts, hats, bags, and other great stuff priced at \$14.95 and up.

We'll give you the hits of the future! Twelve times a year, the MTV "Record Club" chooses the VJ Pick-Of-The-Month ... which'll be scheduled to be shipped to you automatically! You'll always have at least ten days to cancel by checking "not this month, I have a headache," on your monthly order form. And if by some oddity of postal delay, you don't have the full ten days to reject a VJ Pick, you can return it to us at our expense for full credit.

## NO OBLIGATION TO BUY ANYTHING EVERI





#### 584 Broadway

New York, New York 10012

#### Printed in Japan

